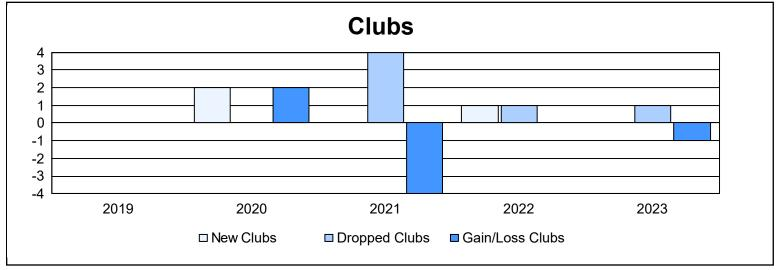
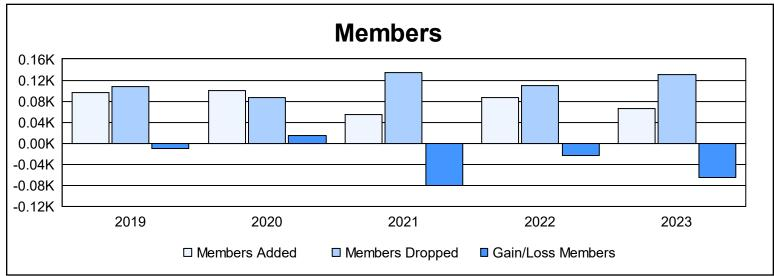
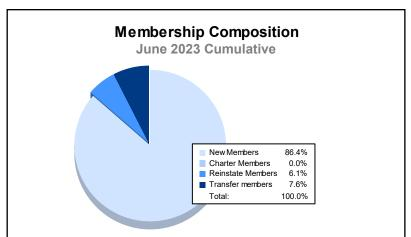
District 14 F

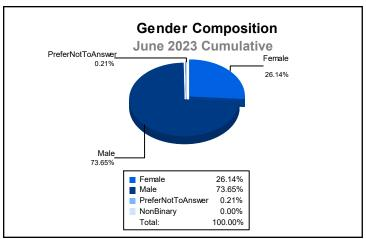
As of June 2023 Cumulative

Year	New Clubs	Dropped Clubs	Gain/ Loss Clubs	New Members	Charter Members	Reinstate Members	Transfer Members	Total Member Added	Total Members Dropped	Gain/ Loss Members
2018-2019	0	0	0	92	0	0	5	97	107	-10
2019-2020	2	0	2	55	43	1	2	101	86	15
2020-2021	0	4	-4	50	1	1	2	54	135	-81
2021-2022	1	1	0	68	12	5	1	86	109	-23
2022-2023	0	1	-1	57	0	4	5	66	131	-65
Average	1	1	-1	64	11	2	3	81	114	-33









MBR0065 Page 2 of 2 5/10/2024 0:27:19PM